



GSM/GPRS & 3G PIFA Antenna

### **Key Features**

- Compact size
- Production ready
- Omni directional



## Additional Considerations

- Reflow solder process only
- Excellent gain at higher frequencies

# **General Description**

The Echo12 GSM/GPRS/3G ceramic chip antenna provides a reliable, solderable antenna for today's wireless modules operating on quad band GSM / GPRS frequencies or 3G networks.

With its small size, this chip antenna is suitable for small form factor applications and gives a high gain comparative to its size in the upper frequency band.

Easy to layout and use in production, full documentation is available to provide design layout guidelines including a recommended matching circuit. The PCB antenna comes in a tape and reel package and is reflow solderable.



2G GSM







#### GSM/GPRS & 3G PIFA Antenna

### **Electrical Specifications**

Operating Temperature Range:		-35 - +85°C
Impedance:		50 Ohm
Peak Gain	GSM850 824-894MHz: GSM900 880-960MHz: DCS 1710-1880MHz: PCS 1850-1990MHz: UMTS 1920-2170MHz	0.67dBi 1.56dBi 5.25dBi 5.00dBi 5.52dBi
VSWR:		3.0
Operating Frequencies:		824 - 960 1710-2170MHz
Polarization	Linear	

### **Mechanical Specifications**

Dimensions:	24 x 5.5 x 4.4mm
Mounting	Embedded
Method:	

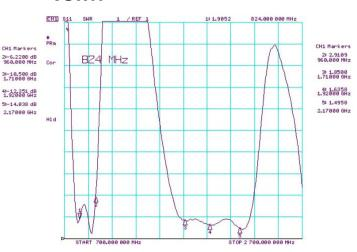
#### **Electrical Characteristic**

Antenna matching on the reference test board Penta Band (GSM 850 & 900, DCS, PCS)

#### **Return Loss**



#### **VSWR**

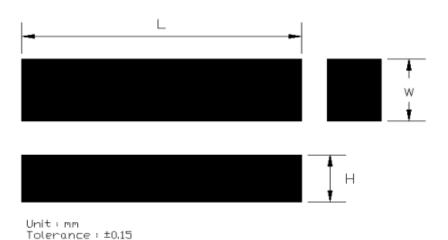






GSM/GPRS & 3G PIFA Antenna

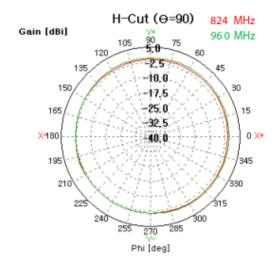
## **Appearance and Dimensions**



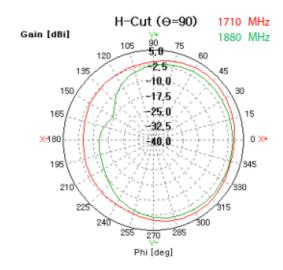
L(Length)	24.0
W(Width)	5.5
H(Height)	4.4

#### **Radiation Patterns**

#### **GSM850 & GSM900 - H Plane**



# DCS (GSM 1800)- H Plane

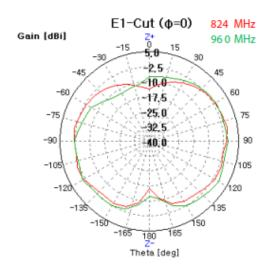




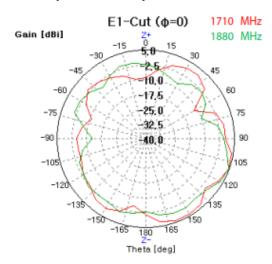


GSM/GPRS & 3G PIFA Antenna

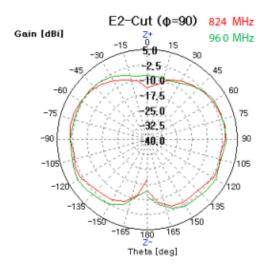
#### GSM850 & GSM900 - E1 Plane



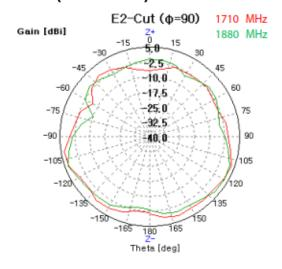
## DCS (GSM 1800) - E1 Plane



### GSM850 & GSM900 - E2 Plane



# DCS (GSM 1800) - E2 Plane

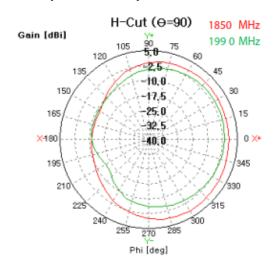




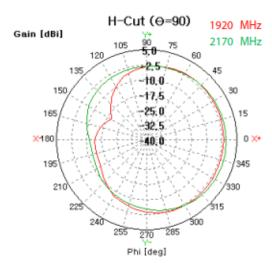


#### GSM/GPRS & 3G PIFA Antenna

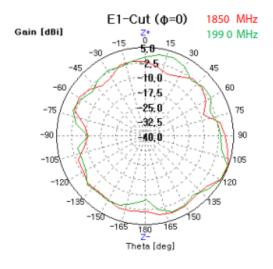
## PCS (GSM 1900) - H Plane



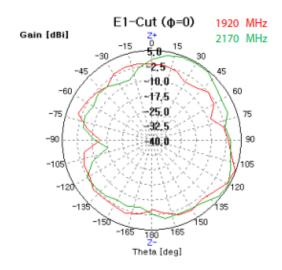
#### **UMTS - H Plane**



# PCS (GSM 1900) - E1 Plane



#### **UMTS - E1 Plane**

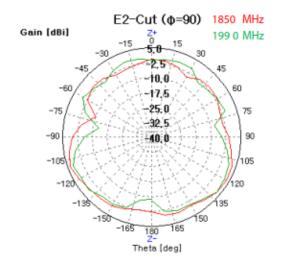




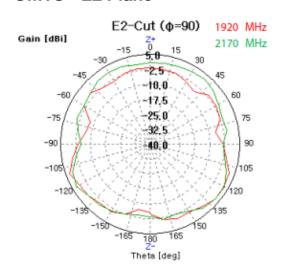


GSM/GPRS & 3G PIFA Antenna

# PCS (GSM 1900) - E2 Plane



#### **UMTS - E2 Plane**



## **Ordering Details**

Part Number	Description
ECHO12/X/X/S/S/3	GSM/GPRS & 3G PIFA Antenna